# **EVAL KIT HAPTICORE 40-P001X1**

**Datasheet** 





# **Eval Kit HAPTICORE 40-P001X1**

#### REINVENTING USER EXPERIENCE

With HAPTICORE we make user experiences truly immersive and intuitive. Our game-changing HAPTICORE encoder unites all the benefits of a mechanical rotary with a freely programmable haptic device.

HAPTICORE generates real, mechanical haptic feedback for intuitive human-machine interfaces (HMI) control. Our patented MR (magnetorheological) technology provides revolutionary haptic control interactions with real-time feedback, only with the use of software: intuitive, accurate, fast, and personalized!



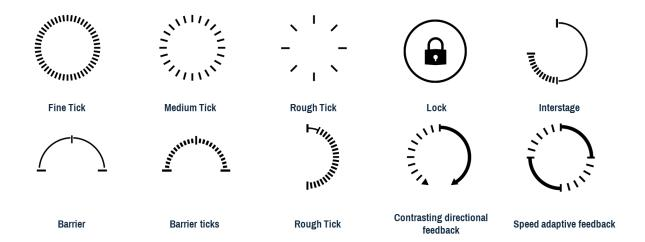
#### JOIN THE HAPTIC REVOLUTION

The **Eval KitHAPTICORE 40-P001X1** is your entrance into the world of adaptive haptic technologies by XeelTech. Designed to evaluate the performance of our HAPTICORE technology, both within our test environment and your prototype.

For an easy start, you can use the **HAPTICORE Xperience** application, our plug-and-play test software with a preselection of haptic feedback patterns. Once you gain your first experience, you can remove the HAPTICORE from its stand, mount it in your prototype, and use the **Customer Test App**, to create tailored haptic feedback patterns for every interaction with your HMI.

#### Explore unlimited haptic patterns – it is only a matter of software

With our fully programmable technology, any haptic feedback pattern can be created for a more intuitive and tailored user experience. The number and strength of ticks per rotation as well as the rotation angles and rotation resistance can be customized and combined to your needs. But the HAPTICORE can not only adapt its haptic feedback pattern. Also, the feel of every haptic sensation can be adjusted via software. Here are only a few examples of haptic feedback patterns:





## Scope of delivery



#### **Hardware**

HAPTICORE 40-P001X1 with removable cover

Stand (HAPTICORE pre-mounted but removable)

**HAPTICORE** Connection cable

Adapter PCDA HAPTICORE 40

Does **NOT** contain HAPTICORE Control Unit Pro (required to operate Eval Kits)

#### Software

HAPTICORE Xperience (Quick Start Demo Software)

HAPTICORE Customer Test App (for advanced testing and prototyping)

#### **Documentations**

**Quickstart Guide** 

**HAPTICORE Haptic Functions Documentation** 

HAPTICORE Firmware Update Guide

**HAPTICORE** .NET Library Documentation

**HAPTICORE Serial Communication Protocol Documentation** 

#### Libraries

**HAPTICORE .NET Library** 

Find the complete software package at www.xeeltech.com/downloads



#### **HAPTICORE** software & support

The HAPTICORE Eval Kit includes the use of the HAPTICORE software suite. The software suite includes the HAPTICORE Xperience and the Customer Test App as well as other helpful tools to help you experience our technology and design your own haptic feedback patterns.

Of course, we will provide you with everything you know to build your own haptic modes from documentation and video tutorials to personal assistance via our team of integration engineers.



#### **HAPTICORE** Xperience

The HAPTICORE Experience software is your first step into the our world of haptic feedback.

- Plug & Play solution for our HAPTICORE Eval Kits
- Basic and Advanced modes for an easy start
- Configurator function to test the possibilities of our technology

#### **HAPTICORE Customer Test APP**

The Customer Test APP is your development tool to unleash the full potential of HAPTICORE for you application

- Complete customization of haptic feedback for your Eval Kit
- > Easy export of haptic modes to your prototype
- > Includes extensive library of prebuild haptic modes





#### Documentation & tutorials

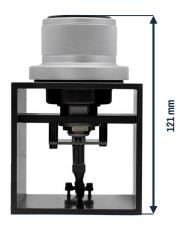
Included in the software suite are extensive documentations that help you become an expert haptic designer in now time. In addition we have prepared a series of video tutorials to help you master your Eval Kit in no time.

Visit the www.xeeltech.com/support to learn more.

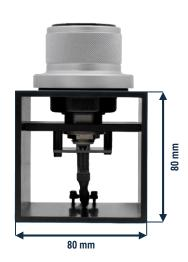


# **Dimensions**

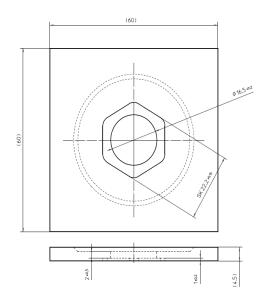
# Eval Kit HAPTICORE 40-P001X1











Recommended panel thickness: 4.5 mm



### Disassembling the Eval Kit

#### Removing the HAPTICORE 40 from its stand

The Eval Kit HAPTICORE 40-P001X1 comes in a pre-assembled test kit consisting of the actuator, cover, stand and cable adapter PCBA. The HAPTICORE 40 can easily be removed from its stand by following these three steps:

- 1. Unplug the cable from the adapter PCBA.
- 2. Unscrew the two screws securing the adapter PCBA to the stand
- 3. Loosen the nut holding the HAPTICORE 40 in its place



# Removing the cover of the HAPTICORE 40

The cover of the Eval Kit HAPTICORE 40-P001X1 is removable and can be replaced with the cover you are looking to use for your product. To remove the cover, firmly pull on the cover. This is easiest, when the HAPTICORE 40 is still mounted in its socket, as the stand provides you with a firm grip.

Please note that the cover is part is connected to the black plastic piece on the bottom of the HAPTICORE. This connection is essential to make use of the push functionality of the HAPTICORE 40. For more information on how you can connect your cover to the HAPTICORE 40 check out our website or reach out to our integration team.

#### Product data

#### HAPTICORE 40-P001X1

The HAPTICORE 40-P001X1 offers a particularly robust design which makes it especially suitable for heavy-duty application. In addition, it provides a remarkable performance with the highest barrier torque in our product portfolio.

To learn more about the technical specifications technical specifications and performance data visit the HAPTICORE 40-P001X1 product page.

#### Learn more



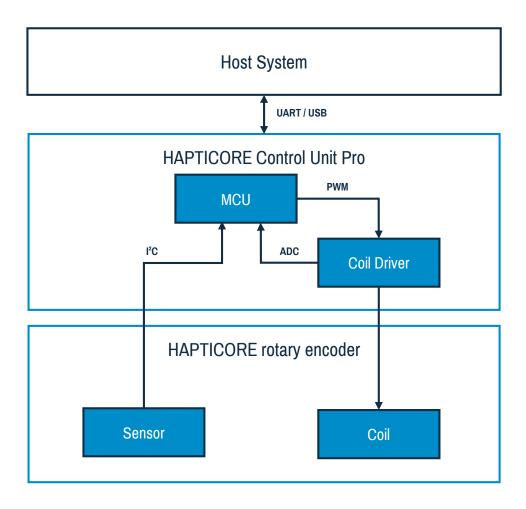


## System configuration

HAPTICORE Eval Kits are your entry to our world of programmable haptic feedback and to help you build your first prototype. To make this process as easy as possible the Eval Kits are designed to work with the HAPTICORE Control Unit to let you connect your Eval Kit to your computer as well as integrate them into your protype.

The diagram below shows the system configuration and communication setup for your Eval Kit.

Please note that the HAPTICORE Control Unit Pro will not be required for the integration into your serial product.





# Contact XeelTech

Do you have questions regarding the HAPTICORE technology, need support during the installation, or are interested in our serial products?

Contact our support team. We are at your disposal at any time.



#### **XeelTech GmbH**

Montafonerstraße 68 mail@xeeltech.com

A-6771 St. Anton im Montafon +43 5552 93081-0

Austria www.xeeltech.com